

City of Lamberton

2024 Financial Statement Audit



Introduction

- Audit Results
- General Fund
- Other Governmental Funds
- Enterprise Funds
- Key Performance Indicators



Audit Results





Adverse Opinion under GAAP


Qualified Opinion – under the Regulatory Basis of Accounting





Audit Results 2024 Audit Findings

- Preparation of Financial Statements
 - Internal Control Finding
- Limited Segregation of Duties
 - Internal Control Finding
- State Fire Aid Payment
 - Compliance Finding





Other Matters

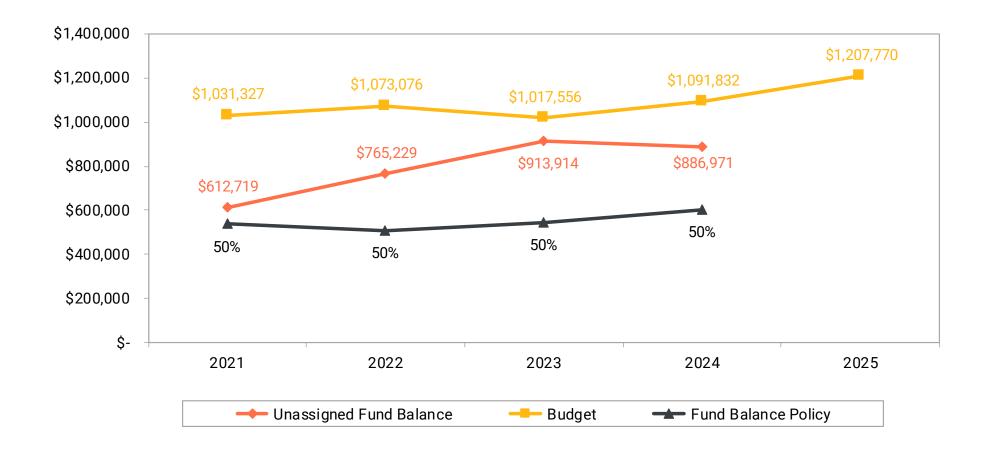
Timely Bond Payments

• It was noted that the City made a late payment on the 2019B bond. The payment due in December was not made until mid January.

Ambulance Billing

 We recommend developing procedures to review the ambulance billing to ensure accuracy of information provided by the billing company

General Fund - Fund Balances



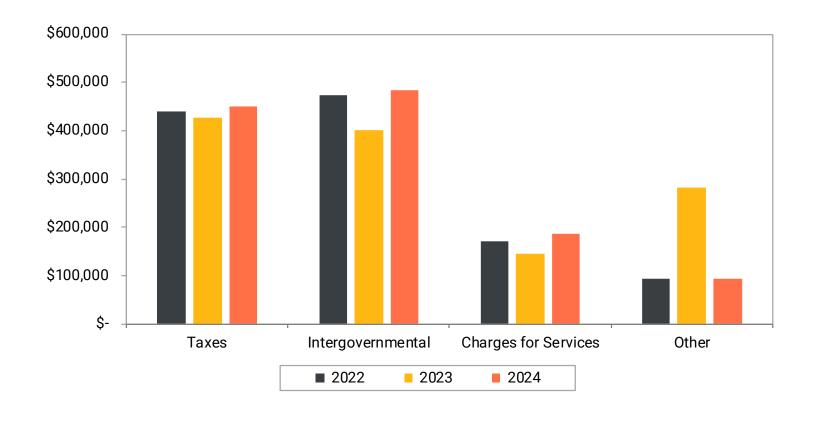


General Fund Budget to Actual

	Final Budgeted Amounts	Actual Amounts	Variance with Final Budget	
Receipts Disbursements	\$ 1,101,270 1,067,832	\$ 1,213,282 1,059,369	\$ 112,012 8,463	
Excess of Receipts Over Disbursements	33,438	153,913	120,475	
Other Financing Sources (Uses) Transfers in Sale of assets Transfers out Total Other Financing Sources (Uses)	4,000 1,000 (24,000) (19,000)	608 (110,000) (109,392)	(4,000) (392) (86,000) (90,392)	
Net Change in Cash Fund Balances	\$ 14,438	44,521	\$ 30,083	
Cash Fund Balances, January 1		974,324		
Cash Fund Balances, December 31		\$ 1,018,845		

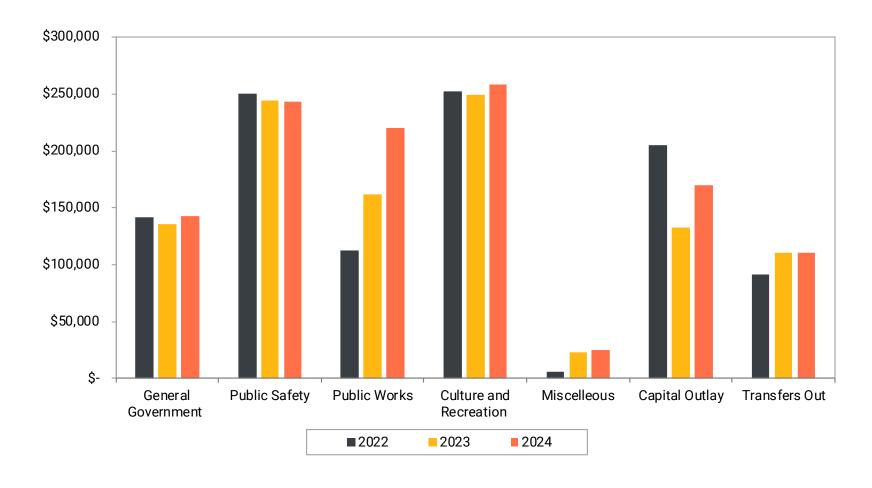


General Fund Revenues by Type



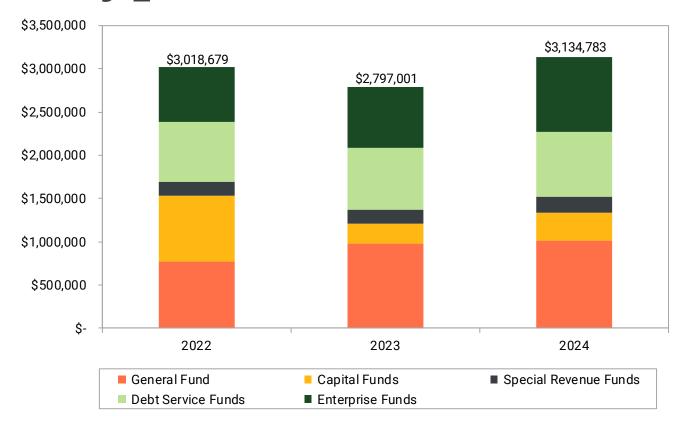


General Fund Expenditures by Type

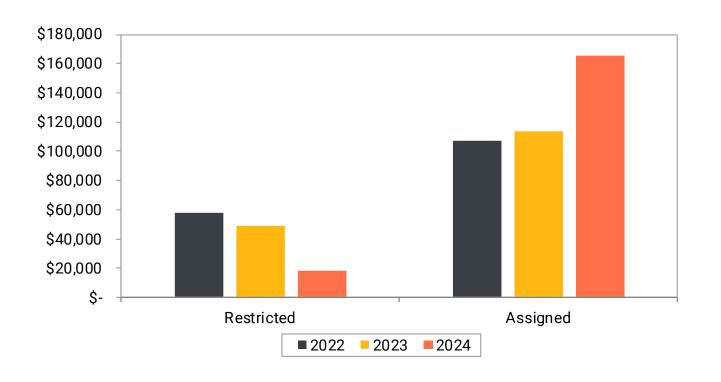




City Cash and Investments Balances by Fund Type

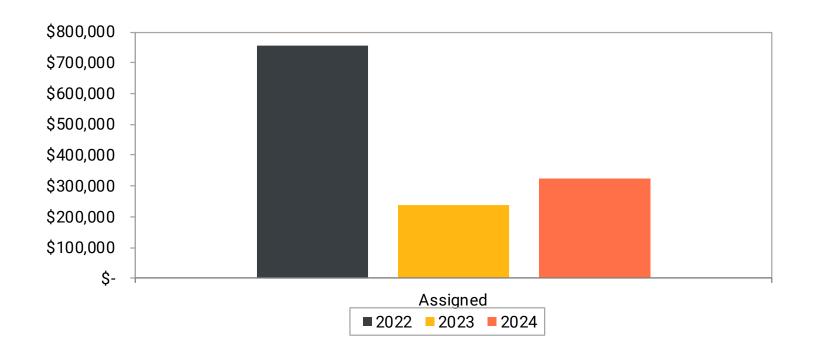






Special Revenue Fund Balances

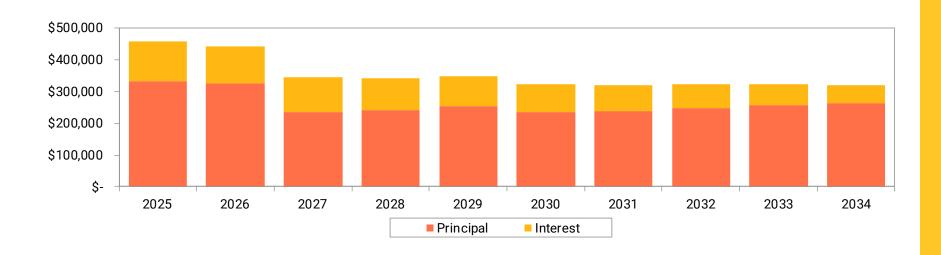




Capital Project Fund Balances

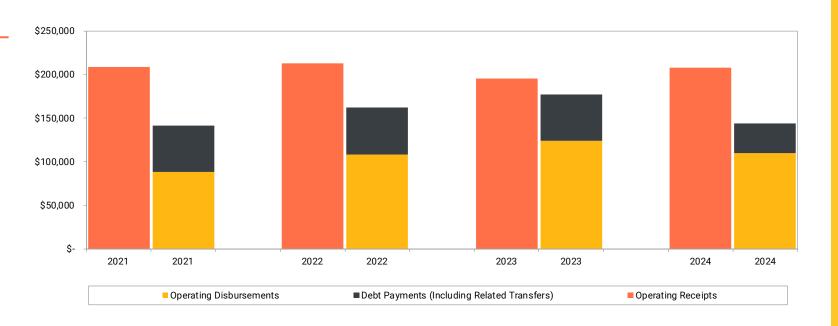


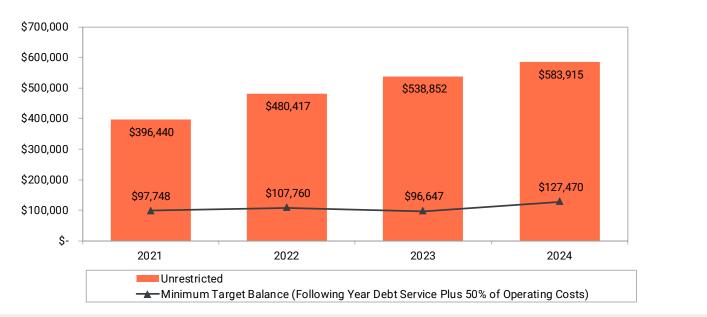
Description		Total Cash and Investments		Bonds Outstanding		Year of Maturity
308 310 309	2019B Refunding Bonds 2019A G.O. Improvement Bonds 2013A G.O. Crossover Refunding Bonds	\$	44,871 437,772 267,148	\$	70,000 4,083,900 240,000	2026 2040 2029
	Total	\$	749,791	\$	4,393,900	
				\$	1,077,899	



Debt Service

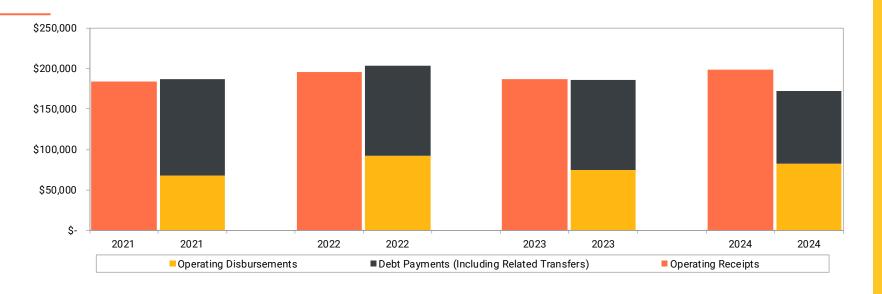


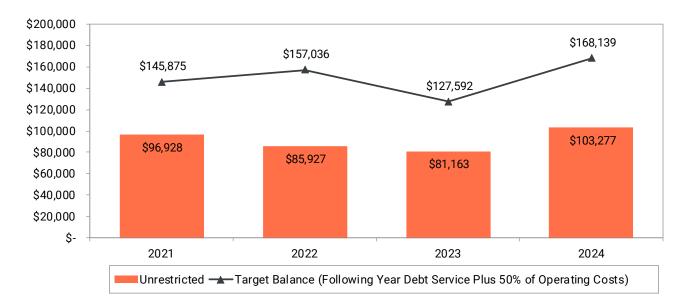




Water Fund

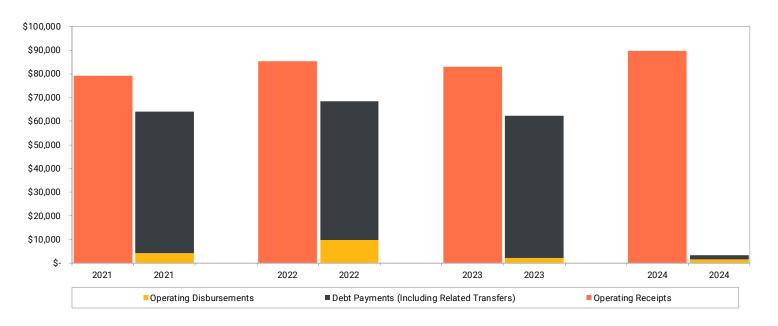


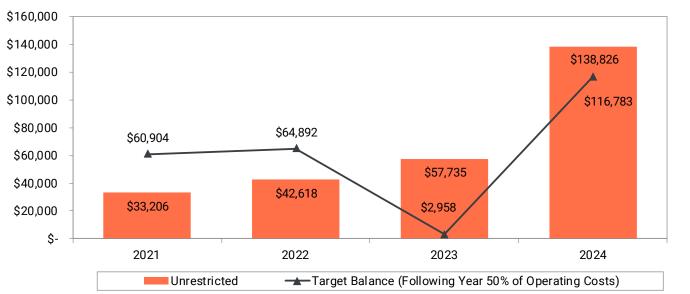




Sanitary Sewer Fund

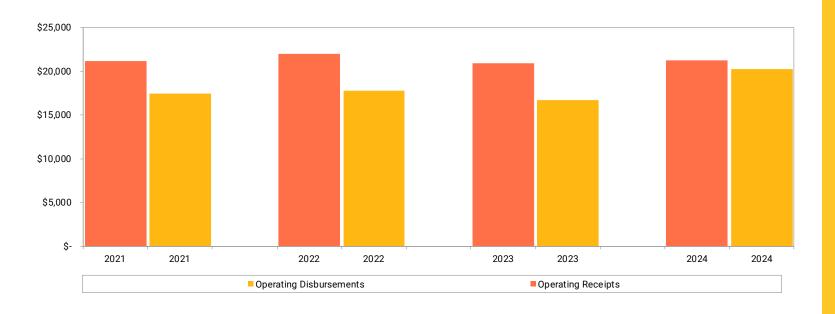


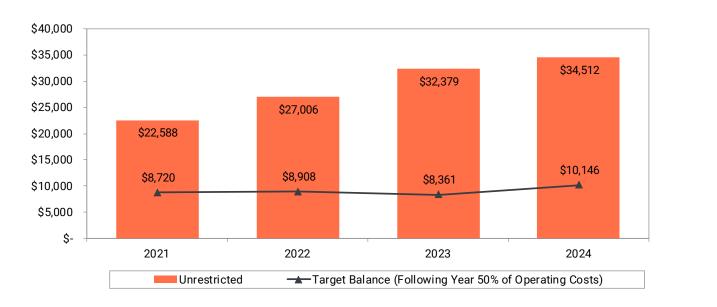




Storm Sewer Fund



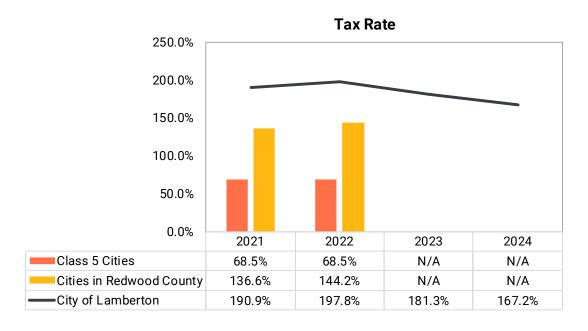


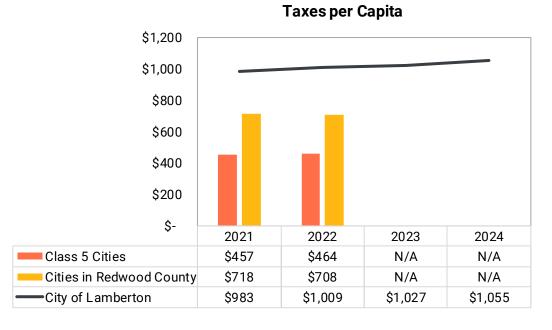


Refuse Fund



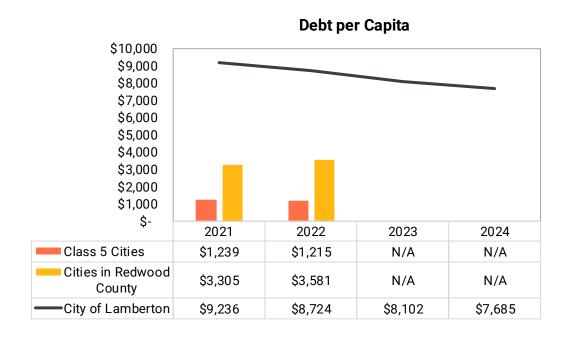
Taxes Key Performance Indicators



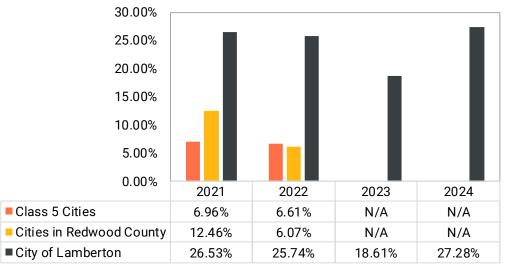




Debt Key Performance Indicators

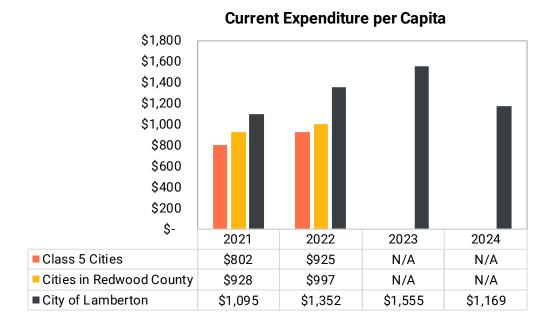


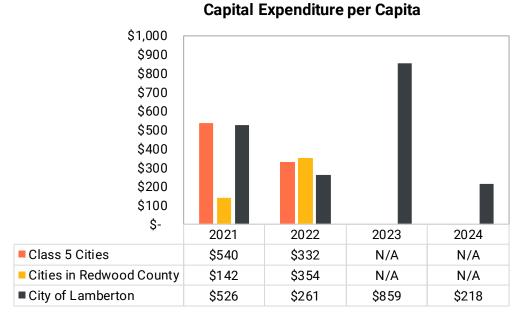






ExpendituresKey Performance Indicators







Your Abdo Team



Tom Olinger, CPA
Partner



Kelsey Larson, CPA Manager



Amanda Schmidt
Associate



Hannah Anderson Associate

thomas.olinger@abdosolutions.com

kelsey.larson@abdosolutions.com

amanda.schmidt@abdosolutions.com

hannah.anderson@abdosolutions.com